Ohio Pooled Collateral System



OPCS Overview

- The Ohio Pooled Collateral System (OPCS) authorizes banks to pool collateral for Ohio Public Unit's (PU) deposits through a program developed and administered through the Treasurer of State (TOS).
 - The Treasurer's Office maintains an online portal for use by Banks, Public Units, Collateral Trustees, and Auditors.
- Primary benefit of OPCS is enhanced oversight and transparency.
 - Every bank, every account, every day.
- OPCS was created in HB 64 of the 131st General Assembly, which was signed into law on June 30th, 2015. This program is governed by ORC section 135.182 and launched on July 1st, 2017.
- 56 participating banks, 6,000 public units, over \$12 billion in deposits, and over \$13 billion in collateral pledged.

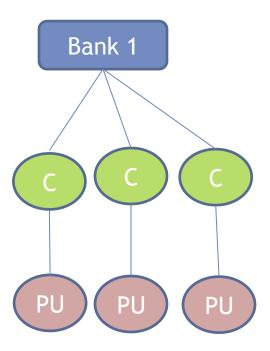
OPCS Overview

Banks who hold public deposits have:

Option 1:

Individually collateralize all public deposits at a minimum of 105% via the specific pledge method.

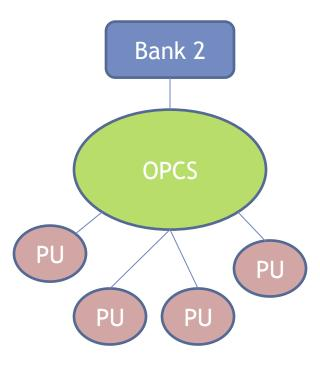
Specific Pledge



Option 2:

Participate in OPCS to pool collateral at 102%, or at rate set by TOS in rule. Public Units can request higher collateral amounts.

OPCS

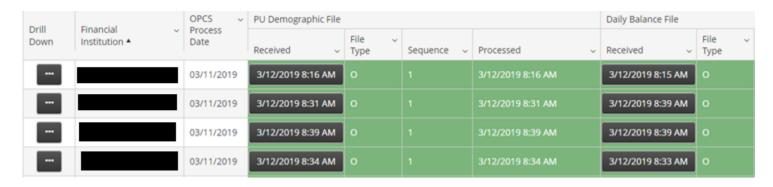


Mechanics of OPCS

- If bank applies, TOS has the ability to lower collateral floor.
- Banks should be checking with their Public Units before lowering their collateral floor.
- TOS has ability to raise or lower the collateral floor for a given collateral pool based on a bank's "SCALE" score.
 - Sensitivity to Risk
 - Capital
 - Assets
 - Liquidity
 - Earnings
- TOS utilizes 70 different economic indicators:
 - i.e. operating assets, cash flows, deposits, balance sheets, leverage ratio, etc.

Mechanics of OPCS

- Banks send TOS daily files.
- TOS Trust Department has 5 staff that monitor pledged collateral daily.



TOS Timeline

- 9:00 am
 - TOS requires participating banks to submit daily public unit file.
 - TOS uploads priced collateral positions and compares bank file with collateral position.
- 10:00 am
 - TOS does an analysis on previous day collateral based on current APS 2 Report.
 - If TOS has not received a bank's public unit file, TOS will open a case, alert the PU, and work with the bank to resolve any issues.

Mechanics of OPCS

Under-Collateralization:

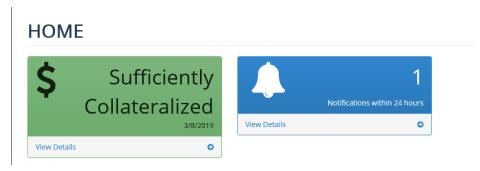
- If at any time a bank is under collateralized, TOS notifies the bank and PU of a deficiency.
 - This used to be an opt-in feature, we are changing this to a mandatory notification.
- If necessary, TOS will work with the bank to ensure the funds are properly collateralized.
- PU will receive a follow up notification when the bank resolves the deficiency.
 - If for some reason you do not, please call or email us immediately.

Collateral Compliance - Notify PU of Deficiency

Your deposit balance with The Bank of Williamsville has insufficient collateral as of 3/12/2019. For more information, please review the Deposit Information and Sufficiency dashboard available on the http://opcs.ohio.gov

Public Unit Roles

- PUs are encouraged to log in daily, review and monitor OPCS reports posted, verify the accuracy of their deposits.
 - TOS is responsible for reporting any discrepancies or under collateralization to the bank and PU. PUs should notify TOS of any discrepancies as well.



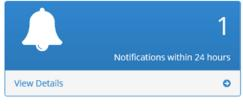
- PUs are required to do an annual attestation of their account details, including deposit balances and contact information.
- PUs may negotiate different collateral requirements for individual accounts with their bank, which may be higher than the statutory collateral requirement.

Public Unit Roles

Under-Collateralization:

HOME





- PUs may be under collateralized for several reasons:
 - 1) Large tax revenue deposits.
 - 2) Receipt of state or federal funding.
 - 3) Other unexpected revenues.

 Can be rectified by bank purchasing additional collateral or moving money out of the account.

Best Practices

Best Practices

- Public Unit should work with their banks and notify them as accurately as
 possible when tax revenues or grants are going to be deposited.
- Check OPCS often. Designated signers can create as many read only credentials for the OPCS systems as they like.
 - Create credentials for staff, have them log in and check OPCS.
 - Best time is just after 10a after all reports have been run.
- Record keeping, especially if a deficiency is found.
 - Call or email the bank, keep good records, work with them to come to a solution.
- Contact TOS if you have any questions, we're here to help.

100

Resources

FAQs/Training Manuals: (go to opcs.ohio.gov, FAQ/Help tab)

https://opcs.ohio.gov/login#/faqhelp

Contact info:

- TOS main line, 614-466-2160*, support@opcs.ohio.gov
- Zach Prouty, 614-752-8479, <u>zach.prouty@tos.ohio.gov</u>
- Patrick Castleman, 614-629-8374, Patrick.castleman@tos.ohio.gov
- Jennifer Day, 614-387-2834, <u>Jennifer.day@tos.ohio.gov</u>
- Eric Ochmanek, 614-728-8873, eric.Ochmanek@tos.ohio.gov

ORC/OAC Section:

- 135.182, http://codes.ohio.gov/orc/135.182v1
- 135-3-01, http://codes.ohio.gov/oac/135-3

Auditor of State Compliance Supplement Manuals (2018):

https://www.ohioauditor.gov/references/compliancemanuals.html (OPCS is Chapter 2, section 2-9)

^{*}We are working on creating an OPCS specific phone number

Questions?

OPCS Portal - Overview and Demo



Thank You!

opcs.ohio.gov

